Specifications Cerona-42-IFT

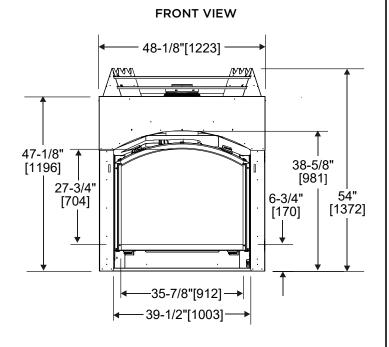


Please consult the manufacturer's installation manual for all details and requirements before making a final design layout decision.

Cerona 42 Direct Vent Gas Fireplace

MODEL	FRONT WIDTH		BACK WIDTH		HEIGHT		DEPTH		VIEWING AREA
	Actual	Framing	Actual	Framing	Actual	Framing	Actual	Framing	
CERONA-42-IFT	48-1/8 [1223]	49-1/8 [1248]	35-3/8 [900]	49-1/8 [1248]	54 [1372]	54-1/2 [1384]	21-3/4 [551]	22-1/4 [565]	35-7/8 X 27-3/4 [912 X 704]

7-3/4" -[450] 12-5/8" [319] 8"[204]

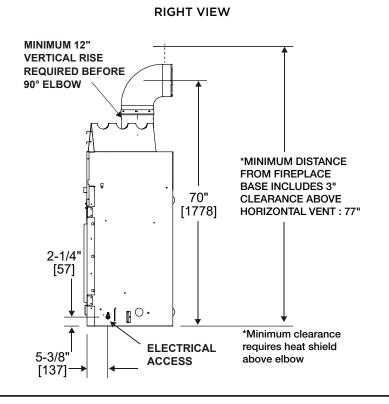


GAS LINE ACCESS

2-1/4"
[56]

9-1/4"
[235]

LEFT VIEW

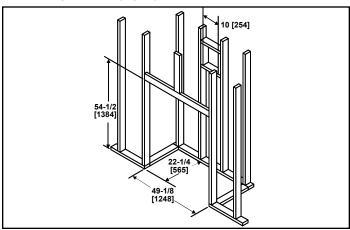


Specifications Cerona-42-IFT

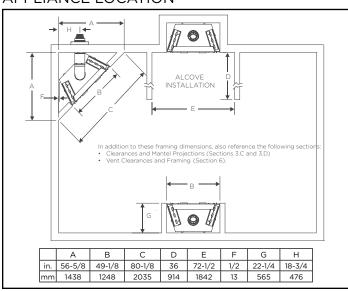
MINIMUM FIREPLACE CLEARANCES

AREA	TO COMBUSTIBLES (in inches)		
CLEARANCE TO CEILING FROM TOP OF ARCH OPENING	45-1/4		
NON-COMBUSTIBLE FLOOR	0		
COMBUSTIBLE FLOORING	8		
BEHIND APPLIANCE	1/2		
SIDES OF APPLIANCE	1/2		
FRONT OF APPLIANCE	36		

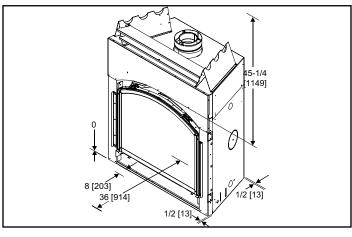
FRAMING DIMENSIONS



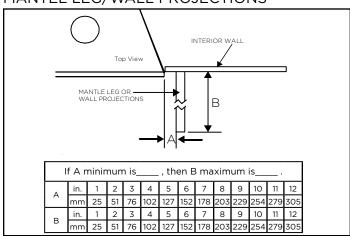
APPLIANCE LOCATION



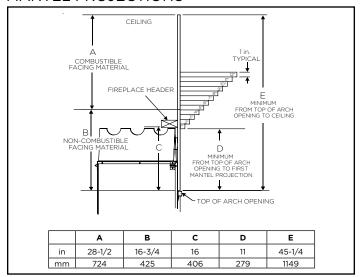
CLEARANCES TO COMBUSTIBLES



MANTEL LEG/WALL PROJECTIONS



MANTEL PROJECTIONS



PRODUCT LISTING CODES				
US	ANSI Z21.88-2019			
CAN	CSA 2.33-2019			
C UL US LISTEI	UL307B			

Product information provided is not complete and is subject to change without notice. Product installation must adhere strictly to instructions accompanying product to avoid risk of fire and potential injury.

Additional information can be found online at www.heatnglo.com



